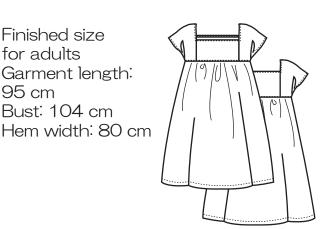
## Summer one-Piece dress pattern &





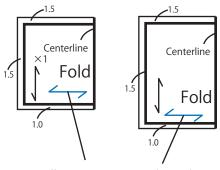
Finished size for adults Garment length: 95 cm Bust: 104 cm



Finished size for children Garment length: 63 cm Chest measurement: 72 cm Hem width: 58 cm

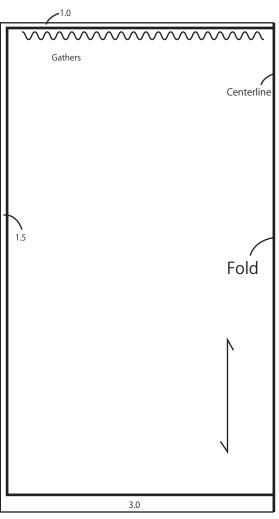
## Skirt front/back Top fabric ×2

Bodice front Bodice back Sleeve Top fabric ×1 Top fabric ×1 Top fabric ×2



\* Normally, pieces are cut along the lengthwise grain; however, for this project, we will cut along the crosswise grain to make best use of the fabric pattern.

- Fold End of opening
- \* The basic seam allowance is 1.0 cm.
- Cutting line
- Stitching line
- \* Arrows indicate the direction of the fabric grain.



\* The adults' and children's summer one-piece dresses require 4 patterns each.



## Diagram (for adults)

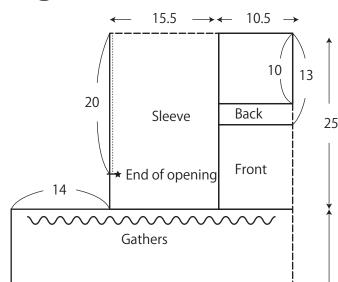
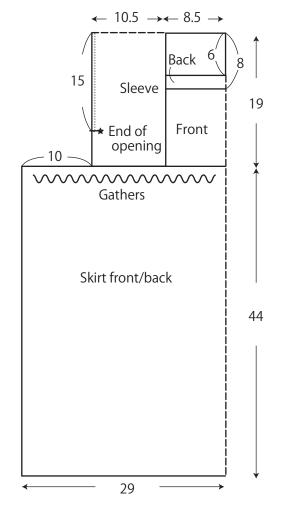


Diagram (for children)



Skirt front/back

Alteration tip

40

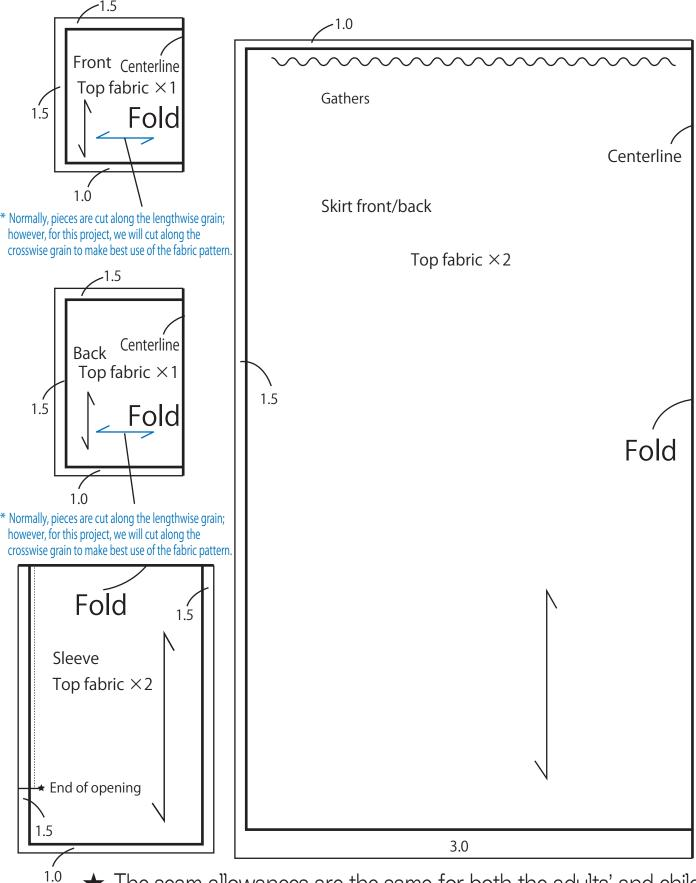
The garment and sleeve lengths are for reference and can be altered as desired.

----- Section cut along a fold

70



\* When outlining the pieces according to the diagram, be sure to add the indicated seam allowances.



★ The seam allowances are the same for both the adults' and children's patterns. Apply them to both.